



AUTOMATE YOUR
WORK WITH DATA AND
CREATE ATTRACTIVE
INTERACTIVE
DASHBOARDS?







Hello, my name is Bartosz Czapiewski.

I am the founder of the Excel BI Academy which is a school of reporting and data visualization in which I would like to learn myself. In my daily work I help analysts create reports faster and communicate data in an easier way. The result?

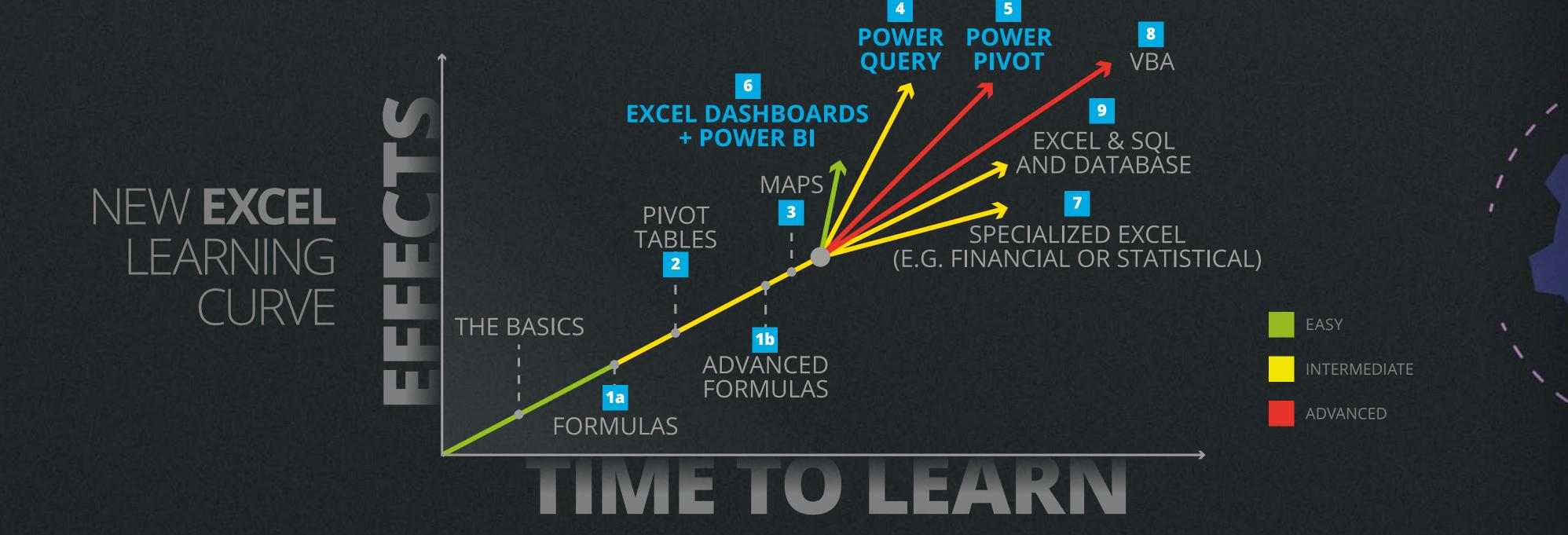
In many companies, the Academy graduates have saved hundreds of hours of work and improved reporting quality and, consequently, decisions.

People who follow me through the full process of learning which I call the New Excel Learning Curve, are quickly gaining recognition for their work and are beginning to revolutionise their organisations.

How is that possible?

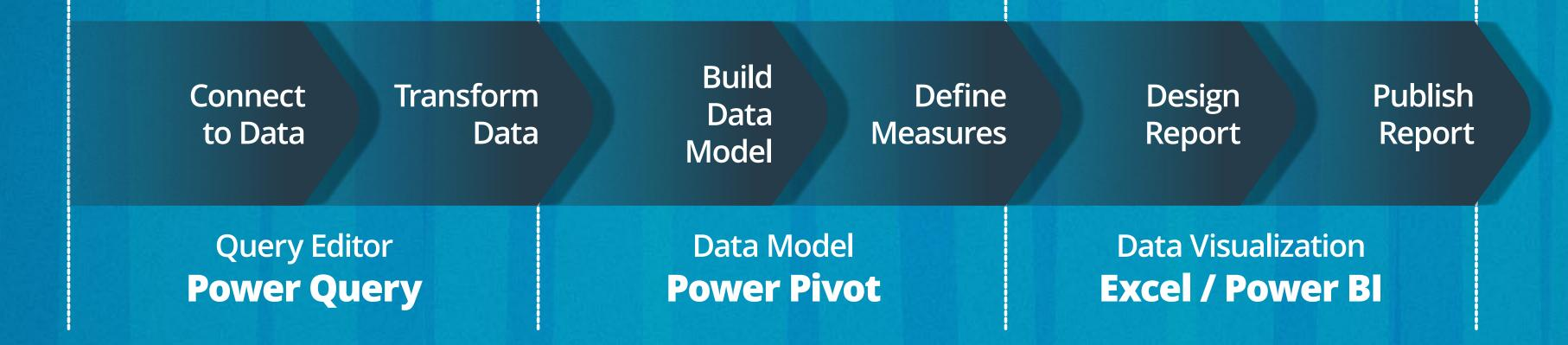
Power add-ins are quite new and many Excel users are not really familiar with them. While learning Excel, an analyst learns formulas and pivot tables first. What's next?





## FOR AN INTERMEDIATE EXCEL USER, I RECOMMEND THE FOLLOWING PATH:







Understanding Power components allows Excel and Power Bi users to:

- Automate work
- ✓ Save time
- ✓ Improve data quality
- ✓ Improve report design and their interactiveness
- ✓ Improve decision quality



# COMPLETE PACKAGE OF 4 COURSES FOR EXCEL AND POWER BIUSERS













Only 299 €
INSTEAD OF 796 €





Permanent 24/7 access to video courses from any device.



Practical nature of the courses – only exercises – based on the experiences of hundreds of participants in our training courses.



The ability to ask questions on an ongoing basis.





Access to videos even after completing a course (isn't that what we all dream about?).



Certification process, confirming the acquired skills.



Constantly updated material scope (along with changes in tools).



in English

conducted by one trainer



1. Purchase for 1 person with instant payment.











go to ExcelBIAcademy.com

add bundle to shopping cart

pay online and download the invoice

2. Placing an order and paying by bank transfer.









send each participant's name and email address as well as invoice details to bartosz@excelbiacademy.com access to courses will be provided within 24 hour


you will receive an invoice with a 14-day payment date that you can pay for with a regular bank transfer

.....

### 3. Group purchase.

It's possible to purchase the bundle for a larger group of people for a specific period. If you are interested in this option, please send an inquiry bartosz@excelbiacademy.com

☑ bartosz@excelbiacademy.com 🦜 +48 500 196 861 🧥 excelbiacademy.com



# TRY IT OUT FOR FREE

The ideal preparation for learning in the Academy are 3 free courses:

- Excel formulas and data operations (5 h)
- Excel Pivot Tables (6 h)
- Reporting on maps in Excel & Power BI (2 h)

To access them:



visit excelbiacademy.com



add the course to cart and finalise granting access



learn online









